🖰 elcometeം 134W Chloride Ion Test Kit for **Water / Liquids**



Coatings can fail due to chlorides being deposited on a surface by contaminated water during pressure washing, UHP water jetting or wet abrasive blasting.

The Elcometer 134W is an easy to use, accurate, field based test which determines if your wash water is contaminated with chlorides and thus prevent costly surface coating failures. It can also be used to monitor the recycled water (after it has been applied) to establish how effectively salt removal is occurring.

Specifications

•	Elcometer 134A	Elcometer 134S	Elcometer 134W
Measuring Range	1- 50ppm (µg/cm²)	1 – 60ppm (µg/cm²)	10 – 2000ppm (μg/cm²)
Scale Resolution	1ppm	1ppm	10ppm
Sampling Time	1.5 minutes	1.5 minutes	1.5 – 4 minutes
Tests per Box	4	5	5
Colour Change	Pink to White	Pink to White	Pink to White
Storage Conditions	25°C (77°F)	25°C (77°F)	25°C (77°F)
Kit Weight	367g (13oz)	250g (9oz)	208g (7oz)
Kit Dimensions	185 x 125 x 110mm	185 x 125 x 110mm	185 x 125 x 110mm
Part Numbers	E1342	E1341	E1343

The Elcometer 134 units do not require the use of needles or contain mercury.

Elcometer 134A Chloride Ion Test Kit for Abrasives


Elcometer 134S Salt Detection Kit for Blast Cleaned Surfaces


Elcometer 134W Chloride Ion Test Kit for Water/Liquids

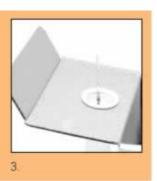
Test Method

The Elcometer 134 is simple and convenient to use with its three-step process

- 1. Pour CHLOR*EXTRACT™ solution into the latex tube.
- 2. Peel the protective backing off the flange of the tube, pinch to tube to retain the CHLOR*EXTRACT™ and stick the flange to the surface to be tested. Work the solution against the surface to extract the salts.
- 3. Peel the flange off. Insert the glass titration tube into the solution in the tube, and read the result.







BAMR (Pty) Ltd, PO Box 23973, Claremont, 7735, South Africa Ph: 27 (0)21 683 2100, Fax: 27 (0)21 674 1485 Email: sales@bamr.co.za, Web: www.bamr.co.za